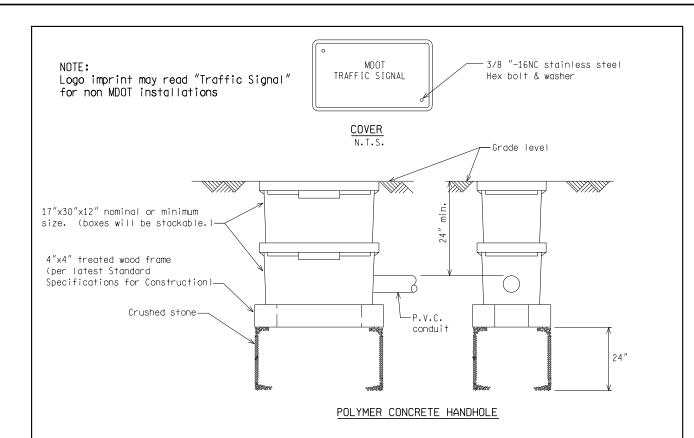


	AS-LET PLAN REVISIONS							
NO.	D. DATE AUTH DESCRIPTION			NO.	DATE	AUTH	DESCRIPTION	
	, and the second							



	DATE:	CS:	DRAWING	SHEET
	DESIGN UNIT:	- JN:		
FILE:	TSC:			

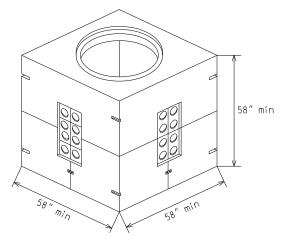


NOTES PERTAIN TO PRECAST OR BRICK:

- 1) The material and workmanship shall be in accordance with the current M.D.O.T. Standard Specifications for Construction.
- 2) All concrete masonary shall be grade 30M.
- 3) The inner surface of the handhole shall be smooth.
- 4) Heavy Duty covers shall be castings which meet the requirements of the current specifications for gray iron castings ASTM designation A48 and shall have a minimum strength as provided for Class No. 30 gray iron castings.
- 5) All castings shall be cleaned by sand blasting.
- 6) The seating face of the cover and the seat for the same on the frame if required, shall be ground or machined so that the cover shall have an even bearing on its seat to prevent rocking or tilting.
- 7) The castings shall be free of pouring faults, blow holes, cracks, and other imperfections. They shall be sound, true to form and thickness, clean and neatly finished and shall be coated with tar pitch varnish.
- 8) Light Duty cover shall be bolted to frame with not less than 2 countersunk Hex head bronze bolts.
- 9) The Heavy Duty cover & frame shall be East Jordan Iron Works #8206 Neenah Foundry, #R-6662-HP for square cover or East Jordan Iron Works #2860 Type "A", Neenah Foundry #R-6052 D for circular cover or an approved equal.

NOT TO SCALE 10) Handhole shall be equipped with cable rack and hooks to train cable.

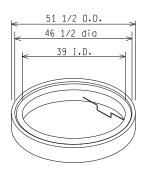
MICHIGAN DEPARTMENT OF TRANSPORTATION	(SPECIAL DETAIL)			
BUREAU OF HIGHWAYS DELIVERY STANDARD PLAN	FHWA APPROVAL DATE		SIG-240-A	SHEET
File: RefDoc/TR/Signals/Web/Sp Det/Fin/S1G240A.	dgn Rev. 02/16/17	PLAN DATE	310 240 A	3 of 6



	Length	Width	Height
nside lutside	48 58	48 58	48 58
ecommended lole size	82	82	

	Min Thickness	<u>Min Weight I</u>	<u>bs</u>
Wall Roof	5 5	Top Bottom	3300 3850
Floor	5	Total	7150

NOTE: Galvanized step is standard with grade ring ASTM C478.



Di	mensions
A 6	Min Wt. (Ibs) 440
9	650
12	860

GRADE RING WITH 39" I.D. & 46 1/2" RECESS

## 4' x 4' x 4' PRECAST CONCRETE HANDHOLE

NOT TO SCALE

MICHIGAN DEPARTMENT OF TRANSPORTATION BUREAU OF HIGHWAYS DELIVERY STANDARD PLAN	(SPECIAL DETAIL) FHWA APPROVAL DATE		SIG-240-A	SHEET	
File: RefDoc/TR/Signals/Web/Sp Det/Fin/SIG240A.	dgn Rev. 02/16/17	PLAN DATE	310 240 A	4 of 6	l

	AS-LET PLAN REVISIONS							
NO.	DATE	AUTH	DESCRIPTION	NO.	DATE	AUTH	DESCRIPTION	



	DATE:	CS:	DRAWING	SHEET
	DESIGN UNIT:	INI		
FILE:	TSC:	JN:		

